



PRODUCT DATA SHEET Thermaflex[®] System

Watertight Parking-Deck and Stadium Expansion Joint Systems

Product Description

- <u>Thermaflex</u>[®] by Sika Emseal consists of extruded thermoplastic vulcanizate (TPV) rubber sealing gland with punched flanges embedded in a high-strength, flexible, impact-absorbing elastomeric concrete nosing (<u>Emcrete</u>).
- The TPV sealing glands are heat-weldable, making transitions through changes in direction and plane not only practical but watertight.
- The elastomeric concrete is composed of two-part polyurethane reinforced with silica sand and fiberglass.
- The silica-free aggregate provides compressive strength while preserving flexibility.
- The system is mounted in blockouts on each side of the joint-gap.
- The sealing gland is placed in the joint-gap and the blockouts are filled with the elastomeric concrete which encapsulates the flanges.
- The nosing material flows through holes punched in the flanges thereby forming a row of "pillars" for secure fastening and load bearing.
- The system becomes integral with the deck as the nosing material develops a bond to the concrete.

Uses and Applications

- Parking Decks Watertight, vehicular-traffic-durable seal in structural and perimeter expansion joints in cast-in-place, precast, and post-tensioned parking structures.
- Precast Decks Thermaflex series glands are uniquely suited to sealing precast decks where differential vertical deflection is common.
- Stadiums Concourses, treads/risers, helixes and pedestrian walkways.
- <u>Plaza Decks</u> See Emseal's FP (For Plaza Deck) product range: Migutan, DSM-FP; DFR-FP, SJS-FP; SJS-FP-FR.
- Other conditions consult Emseal.

Features and Advantages

- Watertight, ADA compliant
- Flanges, nosing material and concrete combine to form an integral system that ensures integrity of seal
- Available multi-cell sealing-gland designs provide multi-barrier sealing
- Exceptionally durable under vehicular traffic in extreme weather conditions

• Heat-weldable thermo-plastic rubber membrane permits continuous lengths and a continuous seal through transitions and terminations

BUILDING TRUST

- Tees, crosses, directional changes, column details, terminations, and changes in plane are available as factory-fabricated, factoryleak-tested units
- Material lengths may be supplied for exact length of joint
- Differential vertical deflection, lateral movement, and seismic shock are accommodated by the flexibility of the seal
- Accepts traffic in as little as 3 hours at 75°F or higher temperatures — thereby facilitating lane-by-lane retrofits with minimal parking revenue loss
- The elastomeric concrete provides a durable impact-absorbing nosing that:
 - mixes rapidly
 - flows readily to fill voids and irregularities
 - has excellent adhesion to concrete and metal
 - does not require use of heat during installation or curing
 - has excellent strength and impact absorption properties
 - has excellent low temperature flexibility
 - is compatible with traffic-bearing deck coatings facilitating total protection of the deck and continuity of appearance

System Features: TM Series Two-part polyurethane Thermoplastic Vaulcanizate Flanges encapsulated in nosing material provide elastomeric-concrete (TPV) sealing gland can be nosing protects joint heat-welded for continuity anchoring and support pillars edge Ribbed flanges provide Double or multi-cell gland anchoring strength as well as design provides multiple levels of waterproofing additional labyrinth sealing Extruded bulkheads **TCR Series** hold nosing back from underlying joint edges

Available Models System of Choice: TM Series



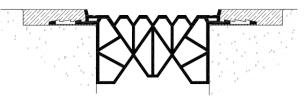
Advantages

- Latest in gland design evolution.
- Greater movement range than multi-cell glands for comparable joint sizes while retaining sealing redundancy.
- Handles vertical differential deflection movement typical of precast-tee construction by "hinging" on reinforced center consult Emseal for limits.
- Finite Element Analysis (FEA)-developed section having generous movement capability and low-stress allows use of a higher durometer grade of thermoplastic than is typically used in multicell glands. This results in enhanced abrasion, flex-fatigue, and point-load resistance.
- Primary and secondary barriers provide double-barrier sealing.
- Uncomplicated internal geometry facilitates properly welded transitions and terminations.

NOTE: For a complete discussion of sealing-gland design and the advantages of double-barrier seals, see "<u>The Evolution of Extruded</u> <u>Parking-Deck Expansion Joint Seals</u>" in Knowledge article listing at www.Emseal.com

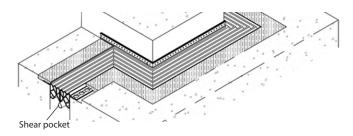
Table 1: Selection Guide

Large Joints: TCR Series



Multi-cell extrusion provides internal support for spanning larger joint gaps.

Shear-Pocket Technology



Strain-relieving shear-pockets, an Emseal innovation, allow for full movement-range capability, free of tensile stress. <u>Shear pockets</u> are ideal at jogs around columns, at tees, and other high-movement transitions.

	Model No.	Total Movement	Maximum Joint-Gap Size	Minimum Joint Gap Size	Installation Width*		Blockout Dimensions	
					min.	preferred	max.	(each side of joint-gap)
	TM 1.5	2-1/2 in (63mm)	3 in (75mm)	1/2 in (12mm)	1 (25mm)	1 1/4 in (30mm)	2 in (50mm)	3/4 in x 3 in (20 x 75mm)
	TM 2.5	3-1/4 (80mm)	4 (100mm)	3/4 (20mm)	1 1/4 (30mm)	2 1/4 (55mm)	2 3/4 (70mm)	3/4 x 3 (20 x 75mm)
	TCR 300	1-7/8 in (47mm)	3 in (75mm)	1 1/8 in (27mm)	1 7/8 in (47mm)	2 1/8 in (53mm)	2 3/4 in (70mm)	3/4 x 3 1/2 (20 x 90mm)
	TCR 400	2-3/8 (60mm)	4 (100mm)	1 5/8 (40mm)	2 1/4 (57mm)	2 3/4 (70mm)	3 3/4 (95mm)	3/4 x 3 1/2 (20 x 90mm)
- DANA	TCR 500	3 (75 mm)	5 (125mm)	2 (50mm)	3 (75mm)	3 1/2 (90mm)	4 3/4 (120mm)	3/4 x 3 1/2 (20 x 90mm)
	TCR 600	2 3/4 (70mm)	6 (150mm)	3 1/4 (80mm)	4 1/2 (115mm)	4 3/4 (120mm)	5 1/2 (140mm)	3/4 x 3-1/2 (20 x 90mm)

*Installation at other than preferred joint-gap width may require special handling.

Limitations

- System will not perform where there is unsound substrate or improper blockout preparation. The joint-gap and the blockout area must be perfectly clean and dry.
- Minimum substrate temperature at time of installation and for 4-hours following installation is 45°F (7°C).

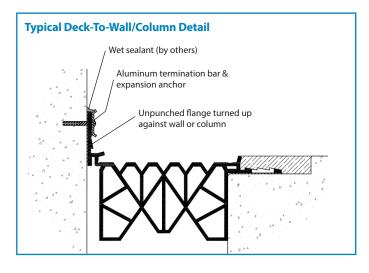
Fire Rated

 All Sika Emseal deck joint systems are available with <u>UL fire</u> rating configurations where necessary. Contact Emseal.

Watertight Transitions & Terminations — Continuity of Seal

With the evolution of extruded expansion joint seals from thermoset rubbers (neoprene and EPDM) to heat-weldable thermoplastic rubber, watertightness through virtually any transition in plane or termination is both possible and practical. Shown are some of the many standard and custom transition and termination fabrications Emseal offers for waterproofing joints where they intersect walls, curbs, columns, etc.

Contact Emseal for custom details specific to your project.



Curb-Sidewalk-Parapet Detail

Installation Summary

- Remove all unsound concrete in or around the blockouts. The horizontal blockout base must be level and all major spalls must be repaired. Proper preparation geometry and suitable patching materials compatible with the nosing must be used.
- The blockout must be thoroughly clean and dry prior to installation.
- Apply Emprime primer on concrete allowing 30 minutes to dry.
- Thoroughly solvent-clean sealing gland and position in joint-gap.
- Mask-off deck and top surface of sealing gland.
- Mix Emcrete ingredients according to the supplied instructions.
- Pour the Emcrete nosing material into the blockouts, behind and over the punched flanges.
- Using margin trowels, lift the flanges and force the Emcrete nosing material under flanges all the way up to the side of the gland ensuring they are firmly embedded and that there are no air pockets or unfilled voids under the flanges.
- Once poured, Emcrete requires little if any finishing. Air bubbles introduced by the mixing process will gradually surface. To achieve a consistent appearance, at the point that the material is no longer movable, drag the tip of a margin trowel across the surface to break the bubbles, leaving a matte finish.
- Remove masking tape.
- Substrate temperature must not drop below 45°F (7°C) for at least 4-hours after pouring of nosing material.

NOTE: Install in accordance with detailed Install Data that accompany each order and are available separately at www.Emseal.com or from Emseal.

Maintenance

In the event of damage to the nosing, the damaged section can be removed, the area primed, and replaced with freshly mixed material. Since the product develops good adhesion to itself, the newly applied section becomes an integral part of the nosing section. The contact surface of the cutout must be free of loose debris, dust, dirt, moisture, and other contaminants.

Should the sealing gland be damaged replacement sections or patches can, in many cases, be field welded into position.

For general maintenance guidelines, request document "Maintenance Summary" from Emseal.

CAD & Guide Specs

<u>Guide Specifications</u> and <u>CAD details</u> are available online at Emseal.com or by <u>contacting Emseal</u>.

Warranty

Standard or project-specific warranties are available from Emseal on request.

Availability & Price

Sika Emseal products are available throughout the United States and Canada. Prices are available from local representatives or direct from the manufacturer. The Emseal product range is continually being updated. Accordingly, we reserve the right to modify or withdraw any product without prior notice.

Typical Physical Properties of Rubber Sealing Glands								
Property	121-67 (TCR Series)	121-73 (TM Series)	Test Method					
Tensile Strength (psi/Mpa)	1000/6.9	1200/8.3	ASTM D 412					
Ultimate Elongation (%)	440	440	ASTM D 412					
Hardness (Shore A)	67 ± 3 Shore A	73 ± 3 Shore A	ASTM D 2240					
Ozone Resistance	No Cracks	No Cracks	ASTM D 1170					
Low Temperature Recovery (%)	100	100	50% Deflection 22 hours @ -22°F (-29°C)					
Fluid resistance – 10% Hydrochloric Acid	1% weight change	1% weight change	ASTM D 471					
Fluid resistance – 50% Sodium Hydroxide	1% weight change	1% weight change	ASTM D 471					
Fluid resistance – 15% Sodium Chloride	1% weight change	1% weight change	ASTM D 471					
Fluid resistance – 50% Ethylene Glycol	1% weight change	1% weight change	ASTM D 471					
SCOF — Static Coefficient of Friction	Dry: 0.8417	Wet: .06212	ASTM C 1028					

Performance Properties — Emcrete Elastomeric-Concrete Nosing Material

IMPORTANT: When comparing elastomeric concrete materials it is vital to compare the data of the fully mixed material. Resin-only data is irrelevant as the material is not used without aggregate. Aggregate increases compressive strength at the expense of flexibility. Heavy aggregate loading, while it reduces cost, is detrimental to performance of the material as an impact-absorbing nosing and patching material. The following are properties of Emcrete (resins, sand, and chopped fiberglass) at as-supplied ratios.

Part R Part R

IMPACT: Ball Drop Test

1-pound steel ball dropped onto 3/8" thick (8mm) x 2.75" diameter (70mm) disk from 17 feet:

At room temperature (69°F; 20°C)	no cracks
At -4°F; -20°C)	no cracks
HARDNESS: ASTM D 2240 at 77°F (25°C)	98 Shore A 57 Shore D
SCOF – Static Coefficient of Friction	Dry: 0.7393
ASTM C 1028	Wet: 0.6505

Note: ADA suggests surfaces have SCOF of 0.6 or greater.

Emcrete Supply

Emcrete elastomeric concrete is sold by the unit. Each unit is comprised of pre-measured containers which hold the liquids (Parts A & B), a pail of silica-free fiber, and a container of Emprime primer. **Yield*** 1 Unit: 9,766 cubic cm (596 cubic inches) *account for a 5% waste factor

Emseal JOINT SYSTEMS, LTD

AGGREGATE RATIO

TENSILE Strength Tensile Strength

COMPRESSIVE Strength Compressive Strength

Viscosity @ 50 rpm (mixed resin)

Compressive Modulus

Elongation

VISCOSITY

Ratio of Resin to Aggregate by Weight

ADHESION: Pull Off Strength Concrete (abraded, wiped, primed)

Steel (abraded, wiped, primed)

Galvanized Steel (wiped, primed)

25 Bridle Lane Westborough, MA 01581 USA Phone: 508.836.0280 Fax: 508.836.0281 www.Emseal.com Emseal, LLC 111 Royal Group Crescent Woodbridge, ON L4H 1X9 Canada Phone: +1-416-740-2090 Fax: +1-416-740-0233 www.Emseal.com

Does not exceed 1:2

413 psi

492 psi

417 psi

651 psi

>4000 psi

11.27 ksi

1560 cP

20%

SIKA CORPORATION 201 Polito Avenue Lyndhurst, NJ 07071 USA Phone: +1-800-933-7452 Fax: +1-2019336225 <u>www.usa.sika.com</u> **Product Data Sheet** Emseal Thermaflex April 2022 Version SE-1.1



